800 / 800-AL Series

LED Architectural Recessed or Surface Wall / Ceiling Mount

Type:

Catalog Number:

Project/Location:

Approved By:

SPECIFICATIONS

Housing: Heavy-duty construction of corrosion resistant die cast aluminum. Provided with (1) 3/4" KO. Decorative die-cast aluminum frames. Please see page 2 for multiple face plate options. All external hardware shall be stainless steel.

Gasket: Closed cell silicone foam gasket. Seals out moisture, dust, and insects for weather-tight operation.

Mounting: Recessed or optional surface wall/ceiling.

Lens: One piece molded white opal, impact resistant 1/8" thick UV stabilized polycarbonate lens.

Driver: Constant current and Universal input voltage 120-277V, 50-60Hz line voltage frequency. Operating temperature -20°C to 40°C, Power Factor $\geq .90$.

LED: Specify amber (A), blue (B), green (G), red (R), or 3000 (30K), 3500 (35K), 4000 (40K), and 5000 (50K) – 40K standard.

Lumens: 1530.

Finish/Colors: Zinc based primer with polyester powder coat finish in Matte Black (MB), Matte White (MW), Matt Bronze (BZ), Silver Gray (SG), or a custom color (CC).

Testing: LM79, LM80, ETL.

Conforms to UL Standard 1598. Suitable for wet locations.

See options page and frame options page for additional information or consult factory.



Series	Source	Wattage/Max
800	LED	21W
800-AL	LED	21W

ORDERING EXAMPLE

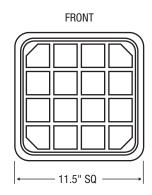
800 – 1 – 21WLED – 40K – 120 – MB 800-AL – 1 – 21WLED – 40K – 120 – MB

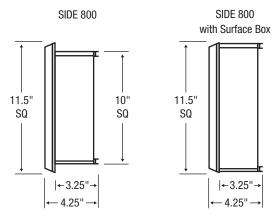
If surface mount, 800S

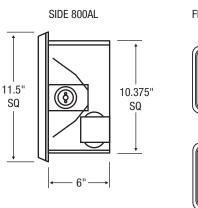
ELCAST LIGHTING

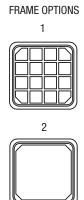
815 S. Kay Ave., Addison, IL 60101 USA • 630.543.5390 www.ElcastLtg.com • ElcastLtg@ElcastLtg.com











Made in USA – 5 year limited warranty

©2017. Specifications are subject to change without notice. Consult factory for verification.