# TF-1455 Series



## LED Quarter Sphere Wall Mount **Downlight Only**

Catalog Number:

Project/Location:

Approved By:



### **SPECIFICATIONS**

**Housing:** Heavy-duty construction of corrosion resistant die cast aluminum. Stainless steel hardware.

Gasket: Closed cell silicone foam gasket. Seals out moisture, dust, and insects for weather-tight operation.

Mounting: "Quick Mount" plate for easy mounting over standard J-box.

Lens: Tempered 1/8" thick clear glass, retained with die cast aluminum door frame.

**Driver:** Constant current and Universal input voltage 120-277V, 50-60Hz line voltage frequency. Operating temperature -20°C to 40°C, Power Factor ≥ .90.

**LED:** Specify amber (A), blue (B), green (G), red (R), or 3000 (30K), 3500 (35K), 4000 (40K), and 5000K (50K). 40K Standard.

**Lumens:** 1155.

Finish/Colors: Zinc based primer with polyester powder coat finish in Matte Black (MB), Matte White (MW), Matte Bronze (BZ), Silver Gray (SG), or a custom color (CC).

Testing: LM79, LM80, ETL.

Conforms to UL Standard 1598. Suitable for wet locations.

### **Distribution:**

Forward throw ST Standard throw WT Wide throw

#### **Options:**

FLA Harsh environment finish

Turtle Friendly 590 nm Amber LED

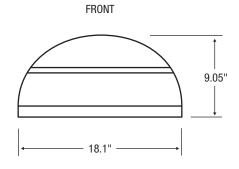
See options page for additional information or consult factory.

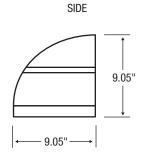


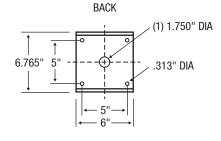
Series	Source	Wattage/Max
TF-1455	LED	30W

#### **ORDERING EXAMPLE**

TF-1455 - 30WLED - A - 120 - MB







# **ELCAST** LIGHTING

815 S. Kay Ave., Addison, IL 60101 USA • 630.543.5390 www.ElcastLtg.com • ElcastLtg@ElcastLtg.com

**Made in USA** – 5 year limited warranty

©2017. Specifications are subject to change without notice. Consult factory for verification.