# 5000 Series

## LED Architectural Wall Sconce

Type:

Catalog Number:

Project/Location:

Approved By:

#### **SPECIFICATIONS**

**Housing:** Heavy gauge corrosion resistant formed aluminum. Decorative frames shall be made from extruded aluminum. Stainless steel hardware. Custom designed frames available.

**Gasket:** Closed cell silicone foam gasket. Seals out moisture, dust, and insects for weather-tight operation.

Mounting: Surface wall mount.

**Lens:** 1/8" thick UV stabilized triangular shaped opal acrylic lens. Provides shadow-free illumination.

**Driver:** Constant current and Universal input voltage 120-277V, 50-60Hz line voltage frequency. Operating temperature -20°C to 40°C, Power Factor  $\geq$  .90.

**LED:** Specify amber (A), blue (B), green (G), red (R), or 3000 (30K), 3500 (35K), 4000 (40K), and 5000 (50K) – 40K standard.

**Lumens:** 630.

**Finish/Colors:** Zinc based primer with polyester powder coat finish in Matte Black (MB), Matte White (MW), Matte Bronze (BZ), Silver Gray (SG), or a custom color (CC).

Testing: LM79, LM80, ETL.

Conforms to UL Standard 1598. Suitable for wet locations.

See options page for additional information or consult factory.

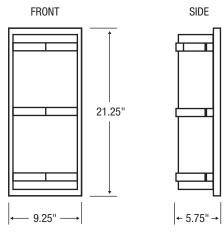


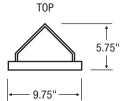
Series	Source	Wattage/Max
5000	LED	14W

### **ORDERING EXAMPLE**

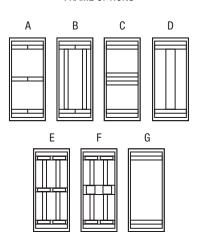
5000 - C - 14WLED - 40K - 120 - MB







#### FRAME OPTIONS



**Made in USA** – 5 year limited warranty

©2017. Specifications are subject to change without notice. Consult factory for verification.

815 S. Kay Ave., Addison, IL 60101 USA • 630.543.5390 www.ElcastLtg.com • ElcastLtg@ElcastLtg.com