600 Series

LED Architectural Wall Mount

Туре:

Catalog Number:

Project/Location:

Approved By:

SPECIFICATIONS

Housing: Heavy-duty construction of corrosion resistant die cast aluminum. Special grip type latch and hinged frame assembly for quick and easy maintance. Stainless steel hardware.

Gasket: Closed cell silicone foam gasket. Seals out moisture, dust, and insects for weather-tight operation.

Mounting: Surface wall over standard J-box.

Lens: 1/8" thick UV stabilized polycarbonate lens.

Driver: Constant current and Universal input voltage 120-277V, 50-60Hz line voltage frequency. Operating temperature -20° C to 40° C, Power Factor > .90.

LED: Specify amber (A), blue (B), green (G), red (R), or 3000 (30K), 3500 (35K), 4000 (40K), and 5000 (50K) – 40K standard.

Lumens: 3000.

Finish/Colors: Zinc based primer with polyester powder coat finish in Matte Black (MB), Matte White (MW), Matte Bronze (BZ), Silver Gray (SG), or a custom color (CC).

Testing: LM79, LM80, ETL. Conforms to UL Standard 1598. Suitable for wet locations.

See options page for additional information or consult factory.

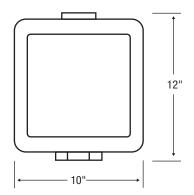


Series	Source	Wattage/Max
600	LED	28W

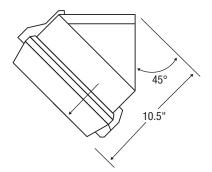
ORDERING EXAMPLE 600 - 28WLED - 40K - 120 - MB

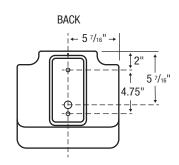


FRONT









ELCAST LIGHTING

815 S. Kay Ave., Addison, IL 60101 USA • 630.543.5390 www.ElcastLtg.com • ElcastLtg@ElcastLtg.com Made in USA – 5 year limited warranty

©2017. Specifications are subject to change without notice. Consult factory for verification.